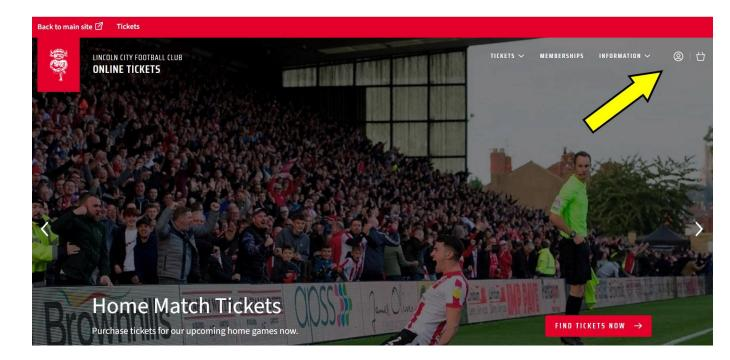
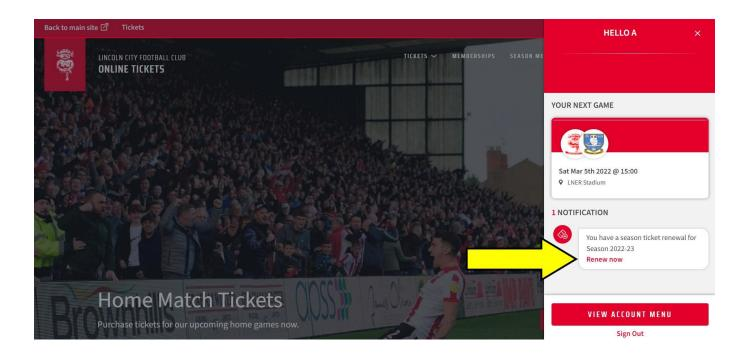
Renewing Your Season Membership - PayPal

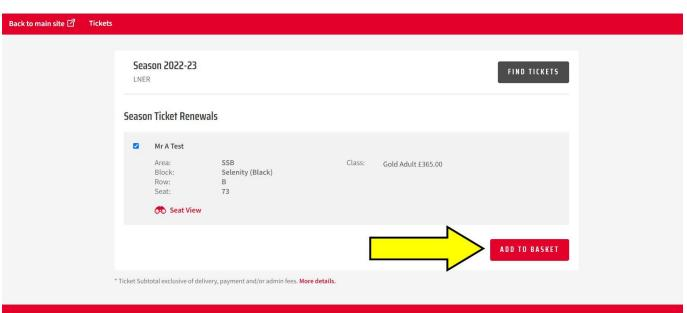
- Go to our ticketing website <u>www.eticketing.co.uk/imps</u> or via the website <u>www.weareimps.com</u> select tickets then buy tickets online
- Login to your online account by clicking on the head and shoulders in the top right corner and entering your login details. Once logged in you will return to the home page.



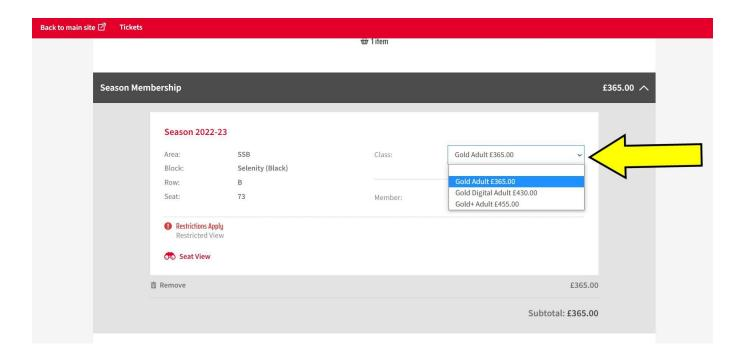
- Click on the head and shoulders in the top right hand corner again and within the notifications section on the right-hand side of the home page an indicator will appear to show you have season ticket(s) to renew. Click the renew now link.



- Check that all your seat details are correct and ensure the boxes are ticked for the seats you wish to renew in this transaction.
- If you would like to apply for a seat swap you need to renew your current seat and await the window for seat swaps which will be available after the second renewal window closes later in the year. Please keep an eye on our website and social media channels for details.
- Select Add To Basket.



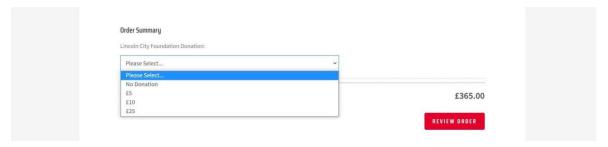
 From the dropdown menu, you can change whether you would like the Gold, Gold Digital or Gold + packages.



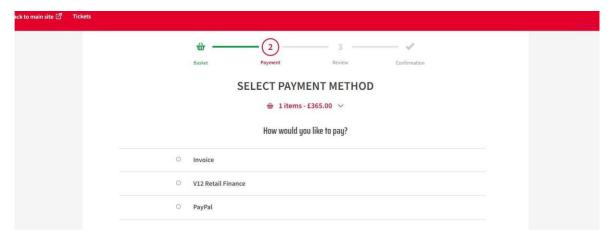
- There will be the option to add memberships for the Fans Player Scheme (FPS, £10) and Lady Imps Supporters Association (LISA, £5) to your basket.



- Membership purchases must be assigned to a supporter number. If you make an error, please select *Reassign*
- Any unassigned items will display an error message.
- When selection is complete, please select Proceed To Checkout
- The next page allows you to select your method of payment and if you want to make a donation to the Lincoln City Foundation.
- The donation can be made towards the bottom of the page, underneath the payment methods. Please select you preferred option from the drop-down box.

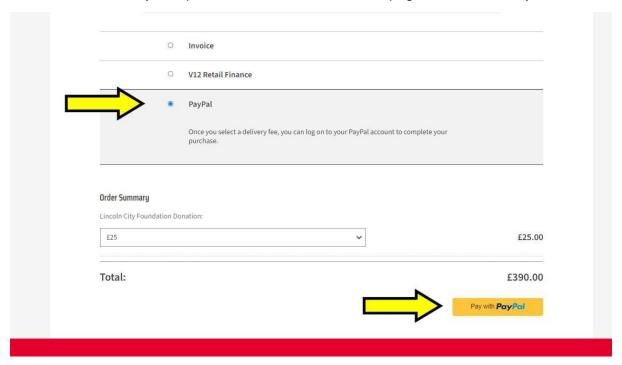


- There is no delivery method option. All cards from the current season will be updated to allow entry using the same card for next season for those that renew.
- Go back up the page and select your preferred method of payment.

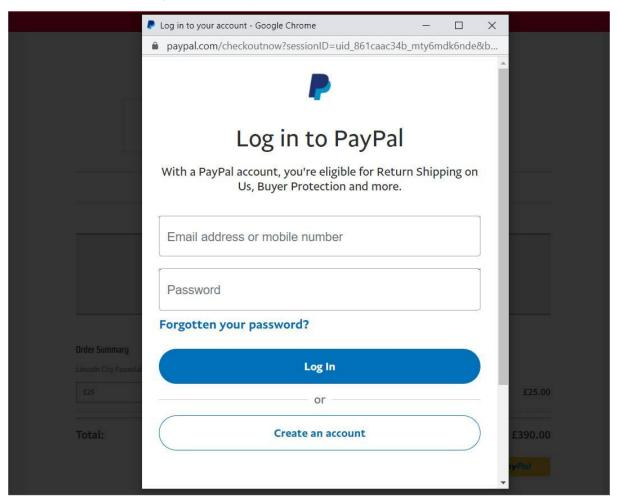


PAY PAL

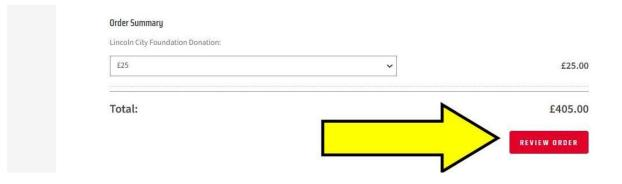
- Select the PayPal option, then at the bottom of the page, click on the PayPal button.



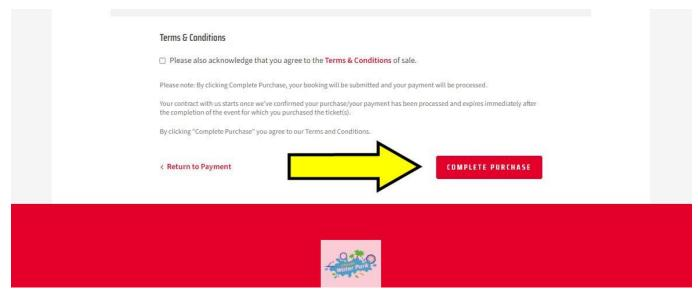
- The PayPal pop up login screen will be shown. Log in to you PayPal account and complete the PayPal transfer process.



- Once complete you will be returned to the e-ticketing site.
- Select Review Order



- Review you order.
- After reviewing your order, please tick the box to acknowledge the Terms and Conditions before selecting *Complete Purchase* at the bottom of the page.



 You will be taken to the purchase confirmation page detailing the order along with a confirmation email sent to your inbox (please check spam/junk folders first if not received).

If you have any further queries not covered by the FAQ's then please email tickets@theredimps.com